Product data sheet

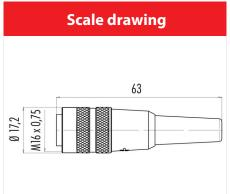
Miniature connectors

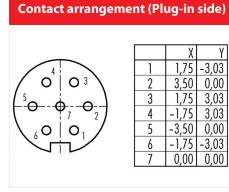


Product description M16 IP40 female cable connector, Contacts: 7, 3.0 - 6.0 mm, shielding is not possible, solder, IP40

Area **M16 IP40 series 680**Order number **09 0326 00 07**







You can find the assembly instructions on the next page.

Technical data

General values

Connector design
Connector locking system
Termination
Wire gauge (mm)
Wire gauge (AWG)
Cable outlet
Upper limit temperature
Lower limit temperature
Customs tariff number
Packaging Unit

female cable connector screw solder 0.75 mm² 18 3.0 - 6.0 mm 85 °C - 40 °C 85369010

Electrical values

Rated current (40 °C) 5 A Rated voltage 125 V Rated impulse voltage 800 V Pollution degree Overvoltage category Insulating material group $\geq 10^{10} \, \Omega$ Insulation resistance EMC compliance shielding is not possible Degree of protection Mechanical operation > 1000 Mating cycles

Material

Contact material CuSn (bronze)
Contact plating Ag (silver)
Contact body material PBT (UL94 V-0)
Housing material PA
REACH SVHC CAS 7439-92-1 (Lead)

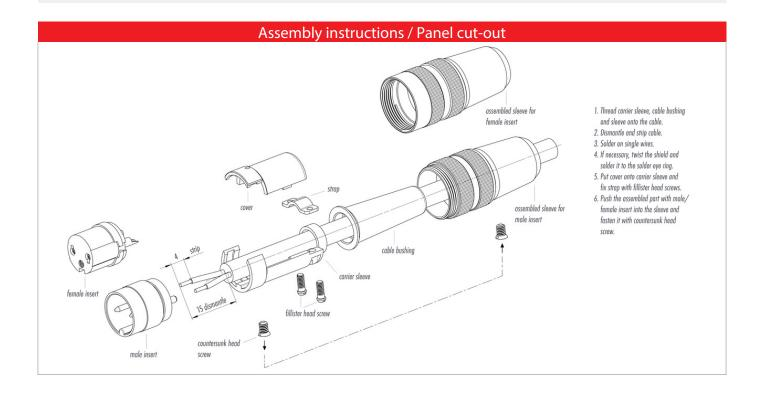
Product data sheet

Miniature connectors



Product description M16 IP40 female cable connector, Contacts: 7, 3.0 - 6.0 mm, shielding is not possible, solder, IP40

Area **M16 IP40 series 680**Order number **09 0326 00 07**



Product data sheet

Miniature connectors



Product description M16 IP40 female cable connector, Contacts: 7, 3.0 - 6.0 mm, shielding is not possible, solder, IP40

Area **M16 IP40 series 680**Order number **09 0326 00 07**

Security notices

The connector must not be connected or separated under load. Non-observance and incorrect use can result in personal injury.

The connectors are designed for use in plant, control system and electrical equipment. The end user is responsible for checking whether the connectors are suitable for use in other applications.

Connectors used in electrical circuits containing hazardous life parts must only be assembled and used by or under the supervision of persons with the requisite electrotechnical training, taking the applicable regulations and standards into account.

To lock the cable connector to the equipment connector, the threaded ring is tightened until it is 'finger-tight' (approx. 50 cNm).